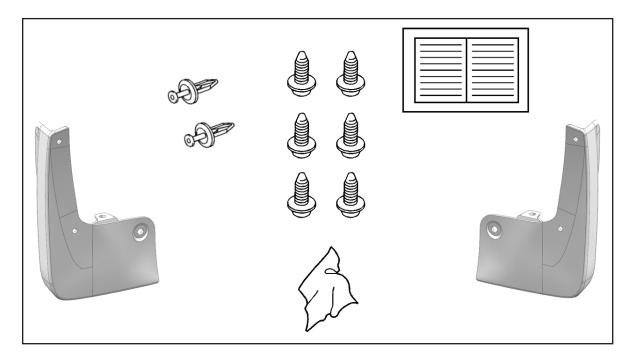
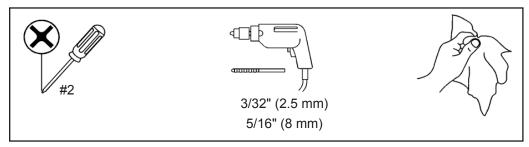


Front Fender Mud Flap Package Installation

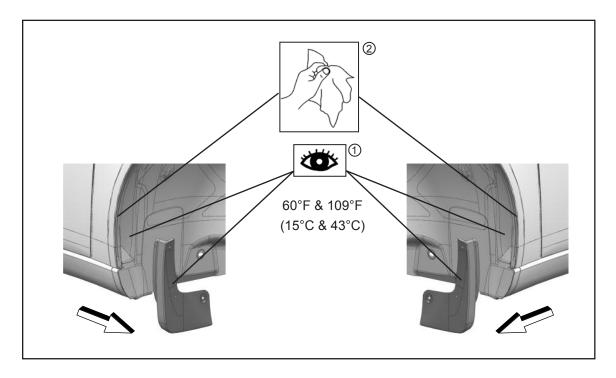
Kit Contents



Tools Required



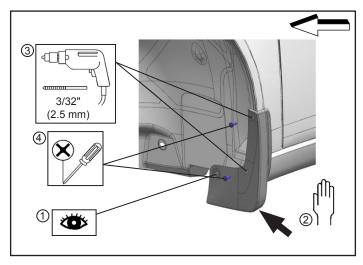
Procedure

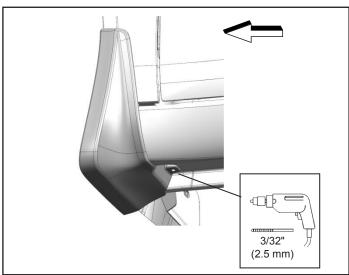


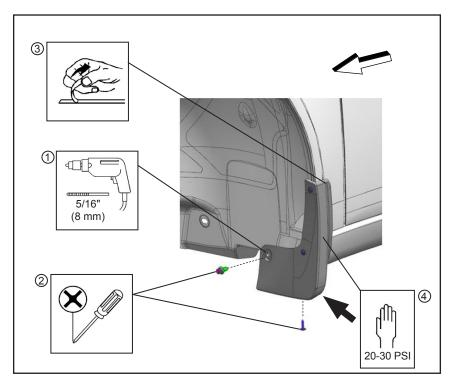
Accessory FRONT Mud Guard IR 11MR13 PART NO. 23176921 SHEET 1 OF 2

ALL INFORMATION WITHIN ABOVE BORDER TO BE PRINTED		DATE	REVISION	AUTH	DR	TITLE INSTALLATION INSTRUCTIONS					
EXACTLY AS SHOWN ON 8.5 x WHITE 16 POUND NON-BO		11MR13	Initial Release - Carlos Martinez	1853047		Accessory FRONT Mud Guard					
RECYCLABLE PAPER							Accessed in the first	maa oaa	<u>.</u>		
PRINT ON BOTH SIDE ING TEMPLATES.	ES, EXCLUD-										
TOBE UNITIZED INAC	CORDANCE					PART NO.	23176921	OUEET	1	05	2
WITH GM SPECIFICATIONS.	ATIONS.						23170321	SHEET		OF	

GM Accessories







Accessory FRONT Mud Guard	IR 11MR13 PART NO.	23176921	SHEET	2	OF	2

ALL INFORMATION WITHIN ABOVE BORDER TO BE PRINTED	REVISION	AUTH	DR	TITLE INSTALLATION INSTRUCTIONS		
EXACTLY AS SHOWN ON 8.5 x 11				Accessory FRONT Mud Guard		
WHITE 16 POUND NON-BOND RECYCLABLE PAPER.				Accessory i North mad Gadia		
PRINT ON BOTH SIDES, EXCLUD- ING TEMPLATES.						
TOBE UNITIZED INACCORDANCE				PART NO. 23176921 SHEET 2 OF 2		
WITH GM SPECIFICATIONS.				23 1 / 092 1 SHEET 2 OF 2		